

TRÄDGÅRDSTEKNIK

BERMAD Construction & Buildings



700ES Series

Pressure & Flow

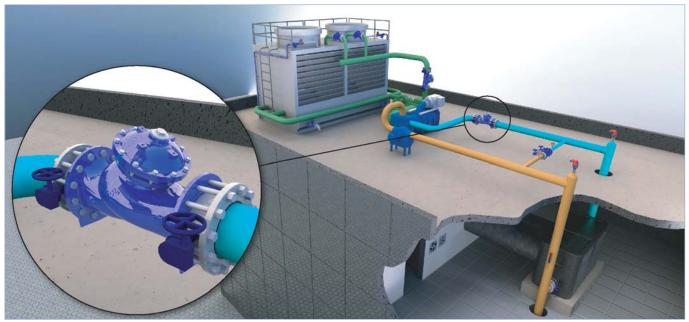
Model WW-770ES-BE

Flow Control Valve

Hydraulically operated flow control valve that maintains pre-set maximum flow, regardless of fluctuating demand or varying system

BERMAD 700ES series valves are hydraulically operated globe valves in standard oblique (Y) pattern with hydrodynamic body providing an unobstructed flow path, with seat assembly and double chamber unitized actuator that can be disassembled from the body as a separate integral unit. The 700ES valves have an excellent and highly effective modulation capacity for high differential pressure applications, and are designed to operate with minimal cavitation and noise under difficult operation conditions.





For illustration only

Typical Application

- Flow regulation in close circuit energy systems such as air conditioning and cold/hot water supply networks; preventing excessive flow in cases of varying consumer demand
- Flow regulation and overflow protection of chillers downstream lines
- Flow regulation in energy systems pumping stations; preventing pump overload and cavitation damage





BERMAD Construction & Buildings



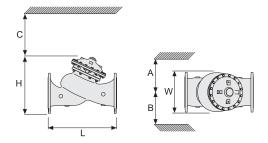
Model WW-770ES-BE

Features and Benefits

- Excellent quality construction materials ensure reliable, resilient and long lasting operation
- Durable, sophisticated and lightweight design ensure minimal cavitation damage and noise even under difficult and highly intensive operation conditions
- Hydrodynamic body and high performance actuator provide an unobstructed flow path with minimal pressure loss and outstanding modulation capability under conditions of high differential-pressure operation
- Double chamber actuator, fully operational under very low pressure conditions including optional full opening & closing action under zero line pressure; provides smooth, immediate valve response with no hammer effect.
- Near maintenance-free straightforward balanced design including an actuator that can be easily disassembled from the valve body as a separate integral unit for minimal downtime.
- Hydraulic flow sensor no moving parts, no electronic components no need of flow straightening
- Easy on-site set point change enable calibration of the control loop to various operation regimes
- Energy systems ready control loop easily accommodates isolation wrapping
- Optional electric shutoff device enables control of multi-branch systems

Technical Data

Table		Kv	A, B	С	L	н	w	Weight
DN	inch	ΙΛV	(mm)	(mm)	(mm)	(mm)	(mm)	(kg)
50	2"	50	350	180	230	250	250	10.8
80	3"	65	370	180	310	260	260	15
100	4"	150	395	230	350	320	320	26
150	6"	360	430	275	480	390	390	55
200	8"	620	475	385	600	507	507	95



End Connections:

Flanged: ISO 7005-2 (ISO 10, 16 & 25)

Pressure Rating: 16, 25 bar (230, 362 psi)

Valve Pattern: Y

Working Temperature: Water up to 80°C (180°F)

Main Construction Materials:

Body, Cover and Actuator: Ductile iron to EN 1563

or ASTM A-536

Internals: Stainless steel, bronze & epoxy coated steel

Control Trim System: Brass control components / accessories

Copper & Brass tubing & fittings Optional: Stainless Steel 316 **Elastomers:** Synthetic Rubber

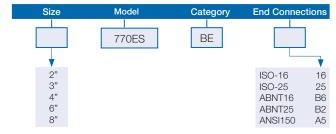
Coating / Colour: Electrostatic Polyester Powder Blue

Optional: Epoxy Fusion-Bonded Blue

For other optional materials consult BERMAD

How to Order

Please specify the requested valve in the following sequence:







Trädgårdsteknik AB Helsingborgsvägen 578 262 96 ÄNGELHOLM

Telefon: 0431-222 90

Telefax: 0431-222 70

info@tradgardsteknik.se

www.tradgardsteknik.se